
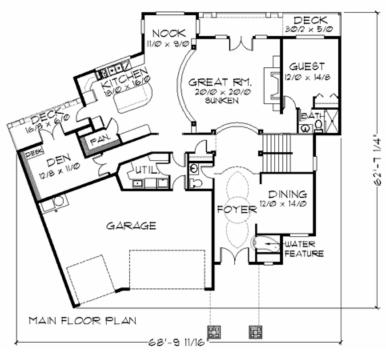
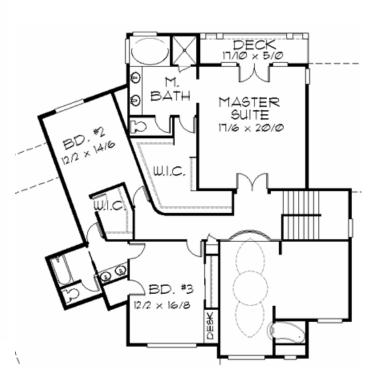
www.markstewart.com



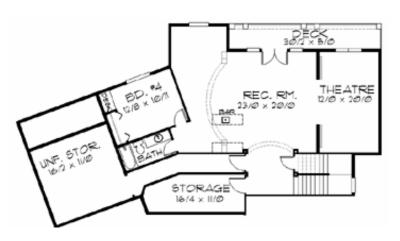






Plan MSAP-5009 69/0 wide x 62/7 deep 5009 sq. ft.

"This beauty was originally designed for a downhill lot with a tremendous view. The two story entry and porte-cochere offer all the elegance and grandeur anyone could expect. The vast great room is immediately in front of you as you enter the home, with guest quarters thoughtfully adjacent. The lower floor features a huge family room and home theater. Nothing has been left out of this magnificent custom design."



Mark Stewart Home Design

8137 SW Seneca Tualatin, OR 97062

Phone 503-885-8377